



## **How to Get Started**

## Instructions:

Becoming acquainted with the instructions for each product is necessary to ensure optimal results. It is important to prepare the surface and/or garment before application.



Prep

Using your preferred software and equipment, cut the elements of your design following each product's individual cut specifications (blade angle and image flipping).



Size

To avoid wasting material, measure the surface area being decorated to determine the size of your design. Always measure twice and cut once!



Flip

Most HTV products come on a carrier with the heat-sensitive portion exposed, the surface to be cut. Unless otherwise noted on a product's instructions (Cut this material in "right-reading") flip, or "mirror," the design horizontally in your preferred cutting software.



Cut

Once measurements for surface area and design have been acquired, cut the material according to the individual product instructions. Protect your workspace by using a cutting mat, however it is possible to cut vinyl directly from the roll without a mat using a Silhouette.



Weed

With the design cut, peel away the excess material from the carrier. This process is called "weeding." Remove any material not meant to be incorporated in the design. Don't forget small details within the design!



Pre-Press An alcohol pretreatment will help with adhesion issues. Spray the garment with isopropyl alcohol or a cloth dampened with rubbing alcohol and gently rub the area the design will be pressed onto. Pre-press to remove any moisture and flatten the surface area.



Align

Align design to desired garment.



Press

Press material according to instructions provided.



Peel

Peel according to temperature instructions (Hot Peel, Warm Peel or Cold Peel).



ThermoFlex®PLUS FROSTY CLEAR™ ThermoFlex®STRE ThermoFlex®TURE ThermoFlex®TURE PearlFlex™ ThermoSPORT™. SUBLIBLOCK®TURE ThermoBANNER™ DIMENSION™ FASHIONFlex®PUI FASHIONFlex®Ligi Chalkboard	6 TCH 7 A 9 BO 11 BO Brights 13	Sontents	EACUIONIEL BIITE A
SM			
Sign of the second seco	cia	CARROW FIRE RA	
	FEFT	Mary	



Deco <b>FLOCK®</b> Premium Plus	29
GlitterFlex® <b>ULTRA</b>	31
How to Embroider GlitterFlex®ULTRA	33
How to Sublimate Heat Transfer Vinyl	35
GlitterFlex®Printable	38
ThermoFlex®Fashion Patterns	40
TEXTURED CARBON FIBER	42
FASHIONFlex®	44
Deco <b>FILM®GLOSS</b>	
Deco <b>FILM</b> ®	47
Deco <b>FILM®</b> Brilliants	48
Deco <b>FILM</b> ®Supers	49
DecoFILM®Glitter Chameleon	50
Deco <b>FILM®</b> Brilliant Chameleon	51

We also have a wide range of desktop and large format printable materials available. For more information, please request the printable brochure.

SM		in
	Decoritive	

DecoFILM®Soft Metallics	53
Deco <b>FILM®</b> Paint FX	56
Deco <b>SPARKLE®</b>	58
Textile Foils™	60
LUMINOUS Flex™	62
REFLECTION PROTECTION™	63
REFLECTION DECORATION™	64
RHINESTONE FLOCK	66
Let's Link Up!	67
Digital Decoration Accessories®	68
Helpful Tech Tips	69
How to Plotter-Cut Vinyl	
Maintaining Your Plotter	
=	







COMPLIANT

## **FABRICS**

Cotton, Uncoated Polyester, Cotton/Polyester Blends, Polyester/Acrylic Blends, Linen, Wool - **Excluding Nylon** 

## SIZING

Available Widths (in.): 12", 15", 20", and 30" Available Lengths (ft.): 15', 30', 45', 60', 90' and 150' rolls (150' rolls may not be available in some colors) Sheets: 12" x 15" Packs: 10 (one color)

## **THICKNESS**

Matte, Metallic, and Glossy: 4 mils/100 microns Metal Flake: 5 mils/125 microns

Widest color selection in the industry. Beautiful screen-print like finish and soft touch.

Most colors can be layered for an even more colorful visual experience. Pressure-sensitive carrier makes for an easy weeding experience.

When applied correctly, **PLUS** will outlast the life of the garment.

SPECIAL PRECAUTIONS: Columbia Blue, Metallics, Metal Flake, and Neon colors cannot be layered beneath anything.

**COLOR VARIATION:** During the manufacturing process, color variation can occur between rolls.

This is especially true for Neon colors.

**TECH TIPS:** When layering ThermoFlex®**PLUS**, the first layer can be pressed for just 5 seconds, then set the second layer for the instructed amount of time.





CUTTING45° Blade



■ **PRESSING**Medium, even pressure



TIMING15 seconds



WASHING

Wash warm, tumble dry normal. Suitable for dry-cleaning.



MIRRORING

Cut this material in mirror image.



■ TEMPERATURE 320°F-330°F





PEELING

Peel warm (Except Neon and Columbia Blue - peel cold), cover with Teflon™ sheet and re-press for 2 seconds.



LASER COMPATIBLE

This product contains no PVC and will not emit hazardous fumes.




















Wine

PLS-9587



Wisteria

PLS-9588



**Dusky Lavender** 

PLS-9589



**Purple Haze** 

PLS-9590







**Bright Aqua** PLS-9602



**Apple Green** PLS-9625



Vanilla Cream PLS-9729



**Antique Silver** PLS-9834\*



Menta PLS-9597



Lime PLS-9610



**Emerald Green** PLS-9630



**Light Beige** PLS-9731



Graphite PLS-9835\*



**Sparkling Mint** PLS-9598



Mint Green PLS-9613



**Kelly Green** PLS-9633



Chestnut PLS-9785



**Bronze** PLS-9836\*



Seafoam Green PLS-9600



Spring Green PLS-9615



Olive Drab PLS-9669



**Light Brown** PLS-9787



Champagne PLS-9840\*



Agua Green PLS-9601



**Bright Green** PLS-9620



**Forest Green** PLS-9676



**Chocolate Brown** PLS-9789



**Brass** PLS-9841\*



**Dark Gold** PLS-9842\*



Old Gold PLS-9843\*



**Copper Gold** PLS-9844\*



**Dark Copper** PLS-9845\*













**Metal Flake White** PLS-9848\*



Metal Flake Pure White Metal Flake Titanium PLS-9849\*



PLS-9850\*



**Metal Flake Black** PLS-9858\*



Metal Flake Red/Black PLS-9859\*





**Metal Flake Gold** PLS-9868\*



Metal Flake White/Gold Metal Flake Orange PLS-9869\*



PLS-9870\*



**Metal Flake Red** 

PLS-9878\*



**Metal Flake Pink** 

PLS-9879\*



**Metal Flake Bright Pink** PLS-9880\*



**Metal Flake** Coral PLS-9881\*



**Metal Flake** Aqua Green PLS-9882\*



**Metal Flake Apple Green** PLS-9883\*



**Metal Flake Bright Blue** PLS-9886\*



Metal Flake Blue PLS-9888\*



**Metal Flake Purple** PLS-9890\*



**Metal Flake Green** PLS-9898\*



**Neon Red** PLS-9900\*



**Neon Pink** PLS-9910\*



**Neon Berry** PLS-9990\*



**Neon Yellow** PLS-9920\*



**Neon Orange** PLS-9930\*



**Neon Deep Orange** PLS-9935\*



Neon Green PLS-9940\*





**Glossy White** PLS-9100G



Glossy Black PLS-9236G



Glossy Red PLS-9301G



**Glossy Gold** PLS-9843G



















**Acceptable Fabrics** 

Cotton, Uncoated Polyester, Cotton/Polyester, Polyester/Acrylic -**Excluding Nylon** 

Available Widths (in.): 12", 15", 20", and 30" Available Lengths (ft.): 15', 30', 45', 60', and 90' rolls

**Thickness** 3 mils/75 microns

Tech Tips: You may layer designs with other products.

the pressure-sensitive carrier for easy stacking.

FROSTY CLEAR™ PLS-9000



### CUTTING

45° Blade Recommended



### PRESSING

Medium, even pressure



### TIMING

15 seconds



## WASHING

Wash warm, tumble dry normal. Suitable for dry-cleaning.



#### MIRRORING

Cut this material in mirror image.



### TEMPERATURE

320°F-330°F



### PEELING

Peel cold, then cover with a Teflon $^{\text{\tiny{TM}}}$  sheet and re-press for 5 seconds.



## LASER COMPATIBLE

This product contains no PVC and will not emit hazardous fumes.



## ThermoFlex®STRETCH



COMPLIANT

## **FABRICS**

Cotton, Uncoated Polyester, Fabric Blends, Spandex, Lycra, Wool, Linen -**Excluding Nylon** 

## SIZING

Available Widths (in.): 15" and 20" Available Lengths (ft.): 15', 30', 45', 60', and 90' rolls

## **THICKNESS**

4.2 mils/105 microns

Capacity for high stretch and rebound. Has a soft hand and strong grip. Durable and weeds easily.

Pressure-sensitive carrier enables easy weeding and repositioning.

**Special Precautions:** This product cannot be layered.

**Color Variation:** During the manufacturing process, color variation can occur between rolls. This is especially true for Neon colors.

**Tech Tips:** For best results, perform test cuts.





CUTTING45° Blade



■ **PRESSING**Medium, even pressure



TIMING15 seconds



WASHING

Wash warm, tumble dry normal. Suitable for dry-cleaning.



MIRRORING

Cut this material in mirror image.



TEMPERATURE

320-330°F



PEELING


Peel warm



LASER COMPATIBLE

This product contains no PVC and will not emit hazardous fumes.

# ThermoFlex®STRETCH A



















## ThermoFlex®XTRA



COMPLIANT

## **FABRICS**

Nylon, leather, and other heat-sensitive fabrics

## SIZING

Available Widths (in.): 15" and 20" Available Lengths (ft.): 15', 30', 45', 60', and 90' rolls

## **THICKNESS**

4.5 mils/112 microns

Has a soft hand and strong grip. Designs can be layered. Smooth, matte finish.

Pressure sensitive carrier allows easy weeding.

SPECIAL PRECAUTIONS: \*Columbia Blue, Old Gold, and Antique Silver cannot be layered beneath anything.

**COLOR VARIATION:** During the manufacturing process, color variation can occur between rolls. This is especially true for Neon colors.

TECH TIPS: You may layer ThermoFlex®PLUS or XTRA on top of most ThermoFlex®XTRA colors.





## - CUTTING

45° Blade



### PRESSING

Medium, even pressure



### TIMING

Pre-press garment for 5 Seconds then press design for 3-5 seconds.



### WASHING

Follow wash instructions for Nylon. Turn inside-out, cold water, tumble dry low. Suitable for dry-cleaning.



## MIRRORING

Cut this material in mirror image.



## TEMPERATURE

300°F-305°F



### PEELING


Peel cold, then cover with a Teflon™ sheet and re-press for 10 seconds.



### LASER COMPATIBLE

This product contains no PVC and will not emit hazardous fumes.

# ThermoFlex®XTRA /



White **TFX-8100** 



**Storm Grey** TFX-8150



Black **TFX-8236** 



Red TFX-8301



**Orange** TFX-8333



Maroon TFX-8350



**Athletic Yellow** TFX-8426



**Navy Blue** TFX-8513



**Royal Blue** TFX-8522



Columbia Blue TFX-8576\*



**Royal Purple** TFX-8584



**Kelly Green** TFX-8633



**Forest Green TFX-8676** 



**Antique Silver** TFX-8834\*



**Old Gold** TFX-8843\*

**★**This product cannot be layered beneath anything.















## ThermoFlex®TURBO



COMPLIANT

## **FABRICS**

Cotton, Uncoated Polyester, Fabric Blends, Spandex, Lycra, Wool, Linen, and Nylon

## SIZING

Available Widths (in.): 15" and 20" Available Lengths (ft.): 15', 30', 45', 60', 90', and 150' rolls

## **THICKNESS**

4 mils/100 microns

ThermoFlex®TURBO presses quickly at a low temperature, which eliminates press marks.

Durable, weeds easily, and has a soft hand and strong grip. Does not encourage dye-migration since it has a low heat and quick press time.

Pressure-sensitive carrier enables easy weeding and repositioning.

SPECIAL PRECAUTIONS: \*Columbia Blue, Old Gold, Antique Silver, Berry, and Neons cannot be layered beneath anything.

**COLOR VARIATION:** During the manufacturing process, color variation can occur between rolls. This is especially true for Neon colors.





## CUTTING

45° Blade



### PRESSING

Medium, even pressure Nylon: Low, even pressure



### TIMING

Press for 5 seconds Nylon: Pre-press for 5 seconds, then press for 5 seconds.



### WASHING

Turn inside-out, wash warm, regular cycle, mild detergent. Do not use bleach. Tumble dry normal. Do not iron directly onto this material. Suitable for dry-cleaning.



## MIRRORING

Cut this material in mirror image.



### TEMPERATURE

270°F Nylon: 300°F



### PEELING

Neons, Columbia Blue, & Berry: peel cold. All others: peel warm. Nylon: Neons, Columbia Blue, & Berry peel cold. All others: peel warm. Cover with silicone sheet and re-press for 10 seconds.



## LASER COMPATIBLE

This product contains no PVC and will not emit hazardous fumes.

## ThermoFlex®TURBO

















## ThermoFlex®TURBO Brights



COMPLIANT

## **FABRICS**

Cotton, Uncoated Polyester, Fabric Blends, Spandex, Lycra, Wool, Linen, and Nylon

## SIZING

Available Widths (in.): 15" and 20" Available Lengths (ft.): 15', 30', 45', 60', 90', and 150' rolls

## **THICKNESS**

4 mils/100 microns

ThermoFlex®TURBO Brights presses quickly at a low temperature, which eliminates press marks.

Durable, weeds easily, and has a soft hand and strong grip. Does not encourage dye-migration since it has a low heat and quick press time.

Pressure-sensitive carrier enables easy weeding and repositioning.

SPECIAL PRECAUTIONS: \*This product cannot be layered beneath anything.

**COLOR VARIATION:** During the manufacturing process, color variation can occur between rolls. This is especially true for Neon colors.





## CUTTING

45° Blade



### PRESSING

Medium, even pressure Nylon: Low, even pressure



### TIMING

Press for 5 Seconds Nylon: Pre-press for 5 seconds, then press for 5 seconds.



### WASHING

Turn inside-out, wash warm, regular cycle, mild detergent. Do not use bleach. Tumble dry normal. Do not iron directly onto this material. Suitable for dry-cleaning.



## MIRRORING

Cut this material in mirror image.



### TEMPERATURE

270°F Nylon: 300°F



### PEELING

Nylon: Peel warm, cover with silicone sheet and re-press for 10 seconds.



### LASER COMPATIBLE

This product contains no PVC and will not emit hazardous fumes.

## ThermoFlex®TURBO Brights



**★This product cannot be layered beneath anything.** 















# PearlFlex\*



COMPLIANT

## **FABRICS**

Cotton, Uncoated Polyester, Fabric Blends, Polyester/Acrylic, and Similar Fabrics - **Excluding Nylon** 

## SIZING

THICKNESS
3.9-4.3 mils/100-110 microns

Available Widths (in.): 12", \*16", and 20" (\*16" - check availability)

Available Lengths (ft.): 15', 30', 45', 60', 90', and 162' rolls

Sheets: 12" x 20" (check sheet availability)

Offers a smooth and soft shimmery finish. Stretchy and very durable.

Weeds easily - you can achieve very fine-detailed designs. Pressure-sensitive carrier enables easy weeding and repositioning.

**Special Precautions:** \*This product cannot be layered. \*\*Starred colors are slightly translucent and will take on the color of the garment, especially on dark garments.

**Tech Tips:** For best results, perform test cuts.

**Color Variation:** During the manufacturing process, color variation can occur between rolls. This is especially true for Neon colors.





CUTTING

45° Blade



PRESSING

Medium, even pressure



TIMING8-10 Seconds



WASHING

Wash inside-out, cold water, gentle cycle, tumble dry low.



MIRRORING

Cut this material in mirror image.



■ TEMPERATURE 300°F



PEELING

Peel cold



LASER COMPATIBLE

This product contains no PVC and will not emit hazardous fumes.

# PearlFlex™



garment, especially on dark garments.

















## Thermo**SPORT**



COMPLIANT

## **FABRICS**

Cotton, Uncoated Polyester, Mesh, and Poly-blend fabrics - **Excluding Nylon** 

## SIZING

Available Widths (in.): 13.5", 18", and 27" Available Lengths (ft.): 15', 30', 45', 60', 75, and 150' rolls

## **THICKNESS**

6.8 mils/170 microns

Semi-Gloss finish. Bridges the gaps in open-mesh athletic jerseys blocking dye-migration.

Pressure-sensitive carrier allows easy weeding.

**Special Precautions:** This is a PVC product, which emits hazardous fumes when cut with a laser machine! \*This product cannot be layered.

**Color Variation:** During the manufacturing process, color variation can occur between rolls. This is especially true for Neon colors.





CUTTING

45° Blade



PRESSING

Medium, even pressure



TIMING

Press for 8-10 seconds



WASHING

Wash according to garment instructions.



MIRRORING

Cut this material in mirror image.



TEMPERATURE

320°F-330°F



PEELING


Peel warm (Except Neon and Columbia Blue - peel cold), cover with Teflon™ sheet and re-press for 2 seconds.



NOT LASER COMPATIBLE

This product contains PVC and will emit hazardous fumes.

# Thermo**SPORT**



White SP-4100\*



**Storm Grey** SP-4150\*



**Black** SP-4236\*



Red SP-4301\*



**Orange** SP-4333\*



Maroon SP-4350\*



**Athletic Yellow** SP-4426\*



**Navy Blue** SP-4513\*



**Royal Blue** SP-4522\*



Columbia Blue SP-4576\*



Purple SP-4584\*



**Kelly Green** SP-4633\*



**Dark Green** SP-4676\*



**Old Gold** SP-4843\*



**Neon Pink** SP-4910\*















## SUBLIBLOCK®TURBO



COMPLIANT

## **FABRICS**

Cotton, Uncoated Polyester, Fabric Blends, Cotton/Polyester, Polyester/Acrylic - **Excluding Nylon** 

## SIZING

Available Widths (in.): 15" and 20"

Available Lengths (ft.): 15', 30', 45', 60', 75', and 90' rolls

## **THICKNESS**

5.2 mils/ I30 microns

Sublimation resistant, even when exposed to high temperatures. Soft hand with a matte finish. Contains an additional layer that blocks dye-migration.

Pressure-sensitive carrier enables easy weeding and repositioning.

**SPECIAL PRECAUTIONS:** Do not pre-heat the garment. Do not roll this material up in the opposite direction that it came - it will lead to delamination lines. After cutting your design, do not leave hanging on the cutter. If bubbling appears around the cut lines, lay it down flat and smooth down the bubbles with your hand.

TECH TIPS: SUBLIBLOCK®TURBO has been reformulated for use with modern performance polyesters and prevents heat-press marks.





CUTTING

45° Blade



PRESSING

Medium, even pressure



TIMING

5 seconds



WASHING

Wash inside-out, wash warm, tumble dry normal. Suitable for dry-cleaning.



MIRRORING

Cut this material in mirror image.



TEMPERATURE

270°F



PEELING

Peel warm



LASER COMPATIBLE

This product contains no PVC and will not emit hazardous fumes.

# SUBLIBLOCK®TURBO

















## Thermobanner 2



COMPLIANT

## **FABRICS**

Heat-sensitive surfaces, coated canvas, most vinyl, and plastic coated surfaces - **Excluding Nylon** 

## SIZING

Available Widths (in.): 20" only Available Lengths (ft.): 15', 30', and 66' rolls

## **THICKNESS**

6.8 mils/170 microns

Great for awnings, permanent banners, umbrellas, tire covers, & flexible truck side coverings. Can be applied with a hand iron. Excellent outdoor durability. Pressure-sensitive carrier enables easy weeding and repositioning.

**Special Precautions:** This product cannot be layered. This is a PVC product, which will emit hazardous furnes when cut with a laser machine!





CUTTING

45° Blade



PRESSING

Very little pressure required.
Use hand iron or standard heat press.



TIMING

10-15 seconds



WASHING

Wash warm, tumble dry normal. Suitable for dry-cleaning.



MIRRORING

Cut this material in mirror image.



TEMPERATURE

212°F-285°F



PEELING


Peel cold





NOT LASER COMPATIBLE

This product contains PVC and will emit hazardous fumes.

# ThermoBANNER<sup>®</sup>2











\*This product cannot be layered







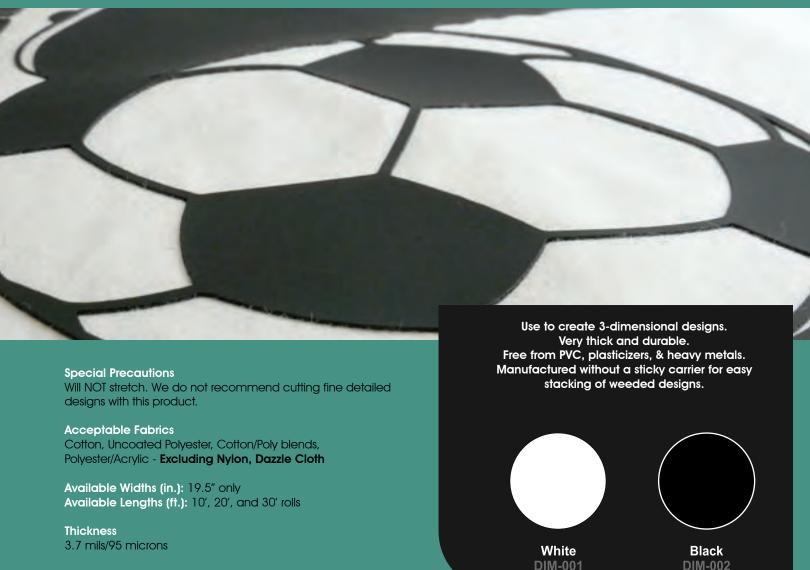






# **DIMENSION**







### CUTTING

60° Blade Recommended, with high pressure \*may need to cut twice



## PRESSING

Medium, even pressure



## TIMING

25 seconds



## WASHING

Wash inside-out, warm water, hang to dry. NOT suitable for dry-cleaning or tumble drying.



### MIRRORING

Cut this material in mirror image.



### TEMPERATURE

320°F



### PEELING

Peel cold



## LASER COMPATIBLE

This product contains no PVC and will not emit hazardous fumes.



## FASHION Flex® PUFF



COMPLIANT

## **FABRICS**

Cotton, Uncoated Polyester, Fabric Blends, Polyester/Acrylic, and Similar Fabrics - **Excluding Nylon** 

## SIZING

Available Widths (in.): 19.5" only Available Lengths (ft.): 15', 30', 45', 60', and 81' rolls

## **THICKNESS**

4.9-6.7 mils/125-170 microns

Puffs up when pressed - no need for re-pressing to get the puff effect. Easy to weed with simple application instructions. We offer the most Puff colors in the industry. Pressure-sensitive carrier enables easy weeding and repositioning.

**Special Precautions:** \*Cannot be layered. Remove carrier immediately after pressing.

If the carrier or transfer sheet is left on, it can create inconsistencies in the puffed material.

**Color Variation:** PLEASE NOTE: These instructions have changed. Be sure to use the settings provided on your roll. Test before doing large runs.





CUTTING

45° Blade



PRESSING

Medium, even pressure



TIMING

12-14 seconds
\*Start at 12, if more time is needed, press
for an additional 2 seconds.



WASHING

Wash inside-out, cold water, gentle cycle. Tumble dry low.



MIRRORING

Cut this material in mirror image.



TEMPERATURE

All colors: 255°F

\*If you want a more pronounced puff, increase temp by 10°F.



PEELING

Peel hot - remove carrier and/or transfer sheet immediately.



LASER COMPATIBLE

This product contains no PVC and will not emit hazardous fumes.

# FASHIONFlex® PUFF





















## FASHION Flex® Light - Sensitive

#### **Acceptable Fabrics**

Cotton, Uncoated Polyester, and Fabric Blends - **Excluding Nylon** 

Available Widths (in.): 20" only

Available Lengths (ft.): 15' and 30' rolls

Thickness: 4.3 mils/110 microns

Special Precautions: Does not stretch. Store away from UV rays and sources of heat. Store in an opaque bag when not in use,

otherwise permanent color shift may occur.

White polyurethane film that changes color when exposed to UV or sunlight.

Dimensionally stable and very easy to cut and weed. A full matte finish and very soft, similar to our

ThermoFlex®**PLUS**. Comes on a slightly sticky carrier.



### CUTTING

45° Blade Recommended



## PRESSING

Medium, even pressure



### TIMING

8-12 seconds



### WASHING

Wash inside-out with cool water, tumble dry.



### MIRRORING

Cut this material in mirror image.



### TEMPERATURE

300°F



#### PEELING

Peel warm

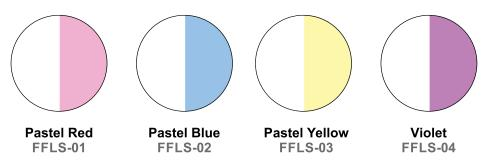


## LASER COMPATIBLE

This product contains no PVC and will not emit hazardous fumes.

## FASHION Flex® Light - Sensitive





Changes from white to color when exposed to sunlight/UV.



















# Chalkboard A

## Acceptable Fabrics

Cotton, Uncoated Polyester, Fabric Blends, Spandex, Lycra, Wool, Linen, and Nylon (See separate pressing Instructions for Nylon).

Available Widths (in.): \*12", 15" and 20"

Available Lengths (ft.): 15', 30', 45', 60', 90', and 150' rolls \*12'' x

150' only

Thickness
3.7 mils/95 microns

Turbo adhesive allows a low temperature and quick press time, which eliminates press marks. Durable, weeds easily, and has a soft hand and strong grip. Chalk can be wiped away easily with a wet cloth. Pressure-sensitive carrier enables easy weeding and repositioning.



Chalkboard CB-4950



### CUTTING

45° Blade Recommended



### PRESSING

Medium, even pressure



### TIMING

5 Seconds Nylon: Pre-press garment for 5 seconds, press material for 5 seconds.



## WASHING

Turn inside-out, wash warm, regular cycle, mild detergent. Do not use bleach. Tumble dry normal. Do not iron directly onto this material. Suitable for dry-cleaning.



### MIRRORING

Cut this material in mirror image.



### TEMPERATURE

270°F Nylon: 300°F



### PEELING

Peel warm Nylon: Peel warm, cover with silicone sheet and re-press for 10 seconds.



## LASER COMPATIBLE

This product contains no PVC and will not emit hazardous fumes.



## Deco**FLOCK**®Premium Plus



## **FABRICS**

Cotton, Uncoated Polyester, Fabric Blends, Spandex, Lycra, Wool, Linen, and Nylon

## SIZING

Available Widths (in.): 19.5" only Available Lengths (ft.): 15', 30', 45', 60', and 81' rolls

## **THICKNESS**

14 mils/350 microns

Our most plush velvety flock product. Has excellent cutting properties. Weeds easily and has great wash resistance. Pressure-sensitive carrier enables easy weeding and repositioning.

Special Precautions: Will NOT stretch. \*This product cannot be layered. PLEASE NOTE: These instructions have changed, depending on color. Be sure to use the settings provided on your roll. Test before doing large runs.

Color Variation: During the manufacturing process, color variation can occur between rolls. This is especially true for Neon colors.







TIMING

15 seconds



WASHING

Can be washed and dried at medium temperatures. Suitable for dry-cleaning.





PEELING


Peel warm



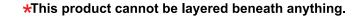
LASER COMPATIBLE

This product contains no PVC and will not emit hazardous fumes.

## Deco**FLOCK**®Premium Plus

















**DFPPN-401\*** 



Signal Red

**DFPP-210\*** 



# GlitterFlex®ULTRA /



COMPLIANT

## **FABRICS**

Cotton, Uncoated Polyester, Cotton/Polyester Blends, Fabric Blends, Wool, Linen - **Excluding Nylon** 

## SIZING

Available Wiaths (in.): 19.5" only Available Lengths (ft.): 15', 30', 45', 60', 75', 90', and 162' rolls

## **THICKNESS**

13-15 mils/325-375 microns

Creates stunning results with a wide variety of colors to choose. Can be used as an embroidery glitter - just remove the clear carrier!

Contains actual polyester glitter particles, allowing this product to be sublimated onto, creating endless design possibilities.

Pressure-sensitive carrier enables easy weeding and repositioning.

**Special Precautions:** \*Starred colors are slightly translucent and will take on the color of the garment, especially black or dark garments.

**Color Variation:** PLEASE NOTE: These instructions have changed, depending on color. Be sure to use the settings provided on your roll. Test before doing large runs.

Tech Tips: Can be embroidered.





## CUTTING

60° Blade



### PRESSING

Medium to firm, even pressure



### TIMING

12-15 seconds



### WASHING

Wash warm, tumble dry normal. Suitable for dry-cleaning.



### LASER COMPATIBLE

This product contains no PVC and will not emit hazardous fumes.



### MIRRORING

Cut this material in mirror image.



## TEMPERATURE

320°F-330°F



### PEELING

Peel warm, use Teflon™ sheet and re-press for 2 seconds.



#### SUBLIMATION

To sublimate: Heat sublimation on top of already pressed vinyl at 390°F for 30 seconds.

\*Paper heat settings may diffe

# GlitterFlex®ULTRA /



Silver GF-Ultra 01



Gold **GF-Ultra 02** 



Red **GF-Ultra 03** 



**Pink GF-Ultra 04** 



**Purple GF-Ultra 05** 



**Emerald GF-Ultra 06** 



**Black Gold GF-Ultra 07** 



**Jade GF-Ultra 08** 



Aqua **GF-Ultra 09** 



**Brown GF-Ultra 10** 



**Black GF-Ultra 11** 



Blue GF-Ultra 12



**Old Blue GF-Ultra 12A** 



**Holo Pink** GF-Ultra 13\*



**Light Green** GF-Ultra 14



Multi GF-Ultra 15



**Light Multi** GF-Ultra 16



Grey GF-Ultra 17



Lavender **GF-Ultra 18** 



Green **GF-Ultra 19** 



Copper **GF-Ultra 20** 



**Dark Purple GF-Ultra 21** 



**Navy Blue** GF-Ultra 22

**★**These colors are slightly translucent and will take on the color of the garment, especially on dark garments.















## How to Embroider GlitterFlex®ULTRA

#### **Manual Handling**

This product can be handled on any embroidery machine, just like a regular appliqué.

When using GlitterFlex®ULTRA, just simply remove the carrier from the top, before using on your embroidery machine.

#### Design

Use a design that has been digitized for appliqué. For best results, we suggest you embroider with a simple running stitch and a thin satin stitch.

- 1. Sew a tight running stitch as a placement outline on the garment
- 2. Cut a piece of GlitterFlex®ULTRA slightly larger than your design.
- 3. Lightly spray the back side with a temporary spray adhesive and place on garment.
- 4. Embroider the design using a simple running stitch and a thin satin stitch.
- 5. After stitching, simply pull away the excess material.
- 6. Finish by using the heat transfer settings below.

Many people have successfully embroidered many other products, such as Deco**FLOCK**® and Deco**SPARKLE**®. The sky is the limit!



#### CUTTING

60° Blade



#### PRESSING

Medium to firm, even pressure



#### TIMING

12-15 seconds



#### WASHING

Wash warm, tumble dry normal. Suitable for dry-cleaning.



#### MIRRORING

Cut this material in mirror image.



#### TEMPERATURE

320°F-330°F



#### PEELING

Peel warm, use Teflon™ sheet and re-press for 2 seconds.



#### SUBLIMATION

To sublimate: Heat sublimation on top of already pressed vinyl at 390°F for 30 seconds.

\*Paper heat settings may diffe



# GlitterFlex®ULTRA /



**Light Gold** GF-Ultra 23



GF-Ultra 24



**Royal Blue** GF-Ultra 26



**Hot Pink** GF-Ultra 27



**Dark Green GF-Ultra 28** 



Burgundy GF-Ultra 29



**Holo Orange** GF-Ultra 30\*



Dark Gold GF-Ultra 31



Sky Blue GF-Ultra 32



Silver Pink GF-Ultra 33



Wine **GF-Ultra 35** 



Yellow Green GF-Ultra 39



**Rainbow White Opaque** GFU-RB 470PQ



**Rainbow White** Clear GFU-RB 47C\*



**Light Burgundy** GF-Ultra 73



Midnight Blue GF-Ultra 74



Amethyst GF-Ultra 75



**Carnation Pink** GF-Ultra 76



**Majestic Purple GF-Ultra 77** 



**Heather Purple** GF-Ultra 78



**Steel Blue** GF-Ultra 79



**Rainbow Opaque White GFO-RB 87** 



White/Silver **GF-Ultra 91** 

**★These colors are slightly translucent and will take on the color of the** garment, especially on dark garments.















## How to Sublimate Heat Transfer Vinyl

- 1. Create a cut file by tracing the outside of the image you'd like to sublimate.
- 2. Separate your cut file and your sublimation image.
- 3. Test cut your HTV then cut your cut file in mirror image. Weed your HTV and set aside.
- **4.**Print your sublimation image in mirror image when printing make sure to select "As in document" in the printing dialog box.
- **5.**Press your HTV onto your garment for half of the recommended time. For example, you would press GlitterFlex®**ULTRA** for 7 seconds, instead of 15.
- **6.**Peel the carrier off. After your printed image has dried, cut out the image. Cut as close as possible to the image you're pressing, as that will help you line it up!
- **7.**Put the printed image color side down on top of the HTV. Line up the edges and tape down with ThermoTape® this will help prevent shifting.
- **8.**Cover with a Teflon<sup>™</sup> sheet and press at 390°F for 20-40 seconds.
- **9.**Remove the Teflon™ sheet, printed image, and all ThermoTape®. Re-press the garment with a Teflon™ sheet for 12 seconds



See a step-by-step guide on our blog: SpecialtyMaterials.com/how-to-sublimate-heat-transfer-vinyl or watch our Owl Guitar Strap video on Youtube: youtube.com/SpecialtyMaterials

## SUBLIMATION-FRIENDLY PRODUCTS

GlitterFlex®ULTRA

GlitterFlex®Printable
Deco**FILM**® (All Brilliants except Silver & Gold)

Deco**FILM**®Brilliant Chameleon

# GlitterFlex®ULTRA /



White/Gold GF-Ultra 92



White/Red **GF-Ultra 93** 



White/Emerald GF-Ultra 94



White/Royal Blue **GF-Ultra 95** 



Vegas Gold **GF-Ultra 96** 



Silver Gold **GF-Ultra 97** 



Champagne **GF-Ultra 98** 



**Light Copper** GF-Ultra 99



**British Racing Green** GF-Ultra 101



**Royal Purple** GF-Ultra 102



**Light Royal Blue** GF-Ultra 103



**Rose Gold** GF-Ultra 104



Rainbow Pineapple GFU-RB 110\*



**Rainbow New Pink GFU-RB 111** 



**Rainbow Rose** GFU-RB 112\*



Rainbow Green GFU-RB 113\*



GFU-RB 114\*



Rainbow Sparkle White Rainbow Cotton Candy GFU-RB 115\*



**Rainbow Orange** GFU-RB 116\*



Rainbow Light Aqua **GFU-RB 117** 



**Neon Electric Yellow** GFU-Neon 120



**Neon Key Lime** GFU-Neon 121



**Neon Electric Pink** GFU-Neon 122

**★These colors are slightly translucent and will take on the color of the** garment, especially on dark garments.











# GlitterFlex®ULTRA A



**Neon Coral** GFU-Neon 123



Neon Bright Orange Neon Bright Purple GFU-Neon 124



GFU-Neon 125



**Neon Bright Blue** GFU-Neon 126



**Holo Tungsten** GFU-Holo 130



**Holo Silver Sparkle** GFU-Holo 131



**Holo Gold Rush** GFU-Holo 132



**Holo Shamrock** GFU-Holo 133



**Holo Bellflower** GFU-Holo 134



**Holo Cherry** GFU-Holo 135



**Holo Aquatic Green** GFU-Holo 136



Neon Opaque Lemon Neon Opaque Lime **GFO-RB 140** 



**GFO-RB 141** 



**Neon Opaque** Papaya **GFO-RB 142** 



**Neon Opaque** Rose **GFO-RB 143** 



**Neon Opaque** Baby Blue **GFO-RB 144** 



**Neon Opaque** Violet **GFO-RB 145** 



**Neon Opaque Coral Pink GFO-RB 146** 



**Neon Rainbow** Lavender **GFO-RB 147** 



**Neon Rainbow Jade GFO-RB 148** 



**Neon Rainbow** Aqua Silver **GFO-RB 149** 



**Black Galaxy** GF-Ultra 150



**Lady Pink** GF-Ultra 151















# GlitterFlex®Printable



COMPLIANT

## **FABRICS**

Cotton, Uncoated Polyester, Fabric Blends, Wool, and Linen -**Excluding Nylon** 

## SIZING

Available Wiaths (in.): 19.5" only Available Lengths (ft.): 15, 30', 45', 60', 75', and 90' rolls

## **THICKNESS**

Regular Colors: 0.4-12 mils/260-300 microns Neon Colors: 14.8-16.8 mils/470-320 microns

Designed for use with all Solvent/Eco-Solvent inks. Offers high-quality prints with a shimmering glitter finish. Contains actual polyester glitter particles. This product to be sublimated onto, creating endless design possibilities.

**SPECIAL PRECAUTIONS:** We do not recommend layering textured materials. Please note: the DH White may have a rough texture on the backside, but testing has shown it to not effect the print finish.

**COLOR VARIATION:** During the manufacturing process, color variation may occur between rolls. This is especially true for Neon colors.





#### CUTTING

60° Blade Recommended



#### PRESSING

Cover with a Teflon™ sheet, using firm, even pressure.



#### TIMING

15 seconds



#### WASHING

Wash inside out, gentle cycle, cold water, tuble dry low.



#### LASER COMPATIBLE

This product contains no PVC and will not emit hazardous fumes.



#### MIRRORING

Print and cut this material "right reading".



#### TEMPERATURE

330°F-335°F



#### PEELING

Peel warm, use a Teflon™ sheet and re-press for 2 seconds



#### TAPE

For solvent printing, use HFIX-FLCK to transfer the image to the garment. If sublimating, do not use a mask. Use solid designs & press using a Teflon™ sheet.





Silver GFLXP-201



**Light Gold** GFLXP-223



Rainbow Opaque White GFLXP-251



**Neon Yellow** GFLXP-280



**Neon Green** GFLXP-281



**Neon Pink** GFLXP-282



**Neon Blue** GFLXP-286



DH White \* GFLXP-287

\*This product cannot be layered.















## ThermoFlex®Fashion Patterns



COMPLIANT

### **FABRICS**

Cotton, Uncoated Polyester, Acrylic, and similar fabrics - **Excluding Nylon** 

## SIZING

Rolls: Available Widths (in.): 12" & 18" Available Lengths (ff.): 15', 30', and 60' rolls Sheets: 12" x 15" only, Packs of 10 (one pattern)

## **THICKNESS**

2.4 mils/60 microns

Bright, vibrant, and soft. Has a slight stretch and rebound. Easy to cut and weed.

Now, comes on a pressure-sensitive carrier for easy weeding.

With over 200 unique patterns and more in the works, check

SpecialtyMaterials.com for the complete collection.

SPECIAL PRECAUTIONS: \*We do not recommend layering anything on top of this product.

**COLOR VARIATION:** During the manufacturing process, color variation may occur between rolls. This is especially true for Neon colors.





CUTTING

45° Blade



PRESSING

Medium, even pressure



TIMING

8-10 seconds



WASHING

Wash inside out, gentle cycle, cold water, tumble dry. Not suitable for dry-cleaning.



MIRRORING

Cut this material in mirror image.



TEMPERATURE

305°F



PEELING

Peel hot or warm



LASER COMPATIBLE

This product contains no PVC and will not emit hazardous fumes.

## ThermoFlex®Fashion Patterns



Leopard TFP-LEO 01



Buffalo Plaid Red TFP-PLD 01



Rainbow Splash TFP-RSP 01



**Jigsaw Autism** TFP-AUT 01



Marijuana Green TFP-HMP GRN



**New Benjamin** TFP-BENJ 01



Cheetah TFP-CHE 01



**Buffalo Plaid White** TFP-PLD WHITE



Camo Green TFP-CAM 01



Sunflower TFP-SFL 01



**Small Tie Dye** TFP-STD 01



Cosmos TFP-COS 01




Paint Splatter Black TFP-SPL BLK



**Snow Leopard TFP-LEO SNO** 



**Pastel Flowers** TFP-PFL 01



Rainbow Fur TFP-RFR 01



**Buffalo Plaid Green** TFP-PLD 02



Hundreds TFP-HUN 01




Graffiti TFP-GRF 01



**Mermaid Colored TFP-MER COL** 



TFP-VAL 05



**Hearts Colorful Paint Splatter White** TFP-SPL WHT



**Forest Floor TFP-FOR FLR** 



**Black Bandana TFP-BAN BKWH** 



Rainbow Zig Zag TFP-RZZ 01



Zebra **TFP-ZEB BKWH** 



Camo Blue **TFP-CAM BLU** 



Baseball TFP-BBL 01



**Rainbow Stained Glass** TFP-RSG 01



Roses/Leopard **TFP-ROS LEO** 



Bandana Blue **TFP-BAN BLUWH** 

@SpecialtyMaterials



Red/Black Bandana **TFP-BAN RWHBK** 



**Candy Cane** TFP-FP-USA 05



**American Stars** TFP-AST 01



Silk Sheets Blue **TFP-SILK BLU** 



American Flag TFP-FP-USA 01 \*We do not recommend layering anything on top of this product.













## TEXTURED CARBON FIBER



COMPLIANT

## **FABRICS**

Cotton, Uncoated Polyester, Fabric Blends, Lycra, Wool, Linen -**Excluding Nylon** 

## SIZING

Available Widths (in.): 12" and 20" Available Lengths (ft.): (12") 30', 60', 90', & 162' only

## **THICKNESS**

Matte, Metallic, and Glossy: 4 mils/100 microns Metal Flakes: 5 mils/125 microns

Has the look and feel of carbon fiber. Can be used with **PLUS** & other lines to add value and pop to your designs. Gravure printed patterns that add dimension to your designs. Pressure-sensitive carrier enables easy weeding and repositioning.

SPECIAL PRECAUTIONS: You cannot layer anything on top of or beneath this material.

**COLOR VARIATION:** During the manufacturing process, sometimes there is a slight color variation between rolls.

**TECH TIPS:** Pressing onto thin fabric, you need to put a Teflon™ sheet inside the garment to ensure the adhesive doesn't transfer to the other side.





#### CUTTING

60° Blade recommended



#### PRESSING

Medium, even pressure



#### TIMING

15 seconds



#### WASHING

Cold water, gentle cycle Low heat.



#### MIRRORING

Cut this material in mirror image.



#### TEMPERATURE

325°F



#### PEELING

Peel cold



#### LASER COMPATIBLE

This product contains no PVC and will not emit hazardous fumes.

## TEXTURED CARBON FIBER





White **CARB-100\*** 



**Black CARB-236\*** 



**Pink CARB-307\*** 



Flame Red **CARB-315\*** 



Orange **CARB-333\*** 



**Medium Yellow CARB-450\*** 



**Royal Blue CARB-522\*** 



**Apple Green CARB-625\*** 



Silver **CARB-834\*** 



Graphite **CARB-835\*** 

\*This product cannot be layered.















#### Acceptable Fabrics

Cotton, Uncoated Polyester, Cotton/Polyester Blends, Fabric Blends, Spandex, Lycra, Wool, Linen - Excluding Nylon

Available Widths (in.): \*19.5" Only

Available Lengths (ft.): 15', 30', 45', 60', and 81' rolls

Thickness: 4.4 mils/110 microns

weeding and repositioning.



**Carbon Fiber** FP-1080\*



**Brown Leather** FP-1303\*



#### CUTTING

45° Blade



#### PRESSING

Firm, even pressure



#### TIMING

Brown Leather: 12-15 seconds Carbon Fiber: 17-20 seconds



#### WASHING

Wash inside out with cool water, tumble dry.



#### MIRRORING

Cut this material in mirror image.



#### TEMPERATURE

Brown Leather: 325°F-340°F Carbon Fiber: 315°F-330°F

Brown Leather: Peel cold



#### PEELING

Carbon Fiber: Peel warm, re-press 2 seconds



#### LASER COMPATIBLE

This product contains no PVC and will not emit hazardous fumes.



# DecoFILM®GLOSS A



## **FABRICS**

Cotton, Uncoated Polyester, Fabric Blends, and similar fabrics - Excluding Nylon

## SIZING

Available Widths (in.): 12" and 20" Available Lengths (ft.): (12") 30', 60', 90', & 162' only (20") 15', 30', 45', 60', 90', & 162' rolls Sheets: I 2" x 15" I Packs of IO and 20

## **THICKNESS**

2.76 mils/70 microns

Eco-friendly polyurethane film that offers a luxurious shine.

Polished on the surface to give it a glossy look that can also be layered. Smooth, durable, and can be used to cut fine-detailed designs. Pressure-sensitive carrier enables easy weeding and repositioning.

**COLOR VARIATION:** During the manufacturing process, color variation can occur between rolls. This is especially true for Neon colors.





#### CUTTING

45° Blade Recommended



#### PRESSING

Firm, even pressure



#### TIMING

8 seconds



#### WASHING

Wash inside-out, cold water, gentle cycle, tumble dry low.



#### MIRRORING

Cut this material in mirror image.



#### TEMPERATURE

284°F



#### PEELING

Peel warm



#### LASER COMPATIBLE

This product contains no PVC and will not emit hazardous fumes.

# DecoFILM®GLOSS A



Rose Gold **DFGL-RGD** 



**Purple DFGL-PUR** 



Green **DFGL-GRN** 



**Sky Blue DFGL-SKY** 



Orange **DFGL-ORG** 



**Royal Blue DFGL-RYL** 



Yellow **DFGL-YEL** 



**Neon Yellow DFGL-NEYEL** 



**Neon Orange DFGL-NEORG** 



**Neon Pink DFGL-NEPNK** 



**Neon Green DFGL-NEGRN** 



**Neon Blue DFGL-NEBLU** 













# DecoFILM®



COMPLIANT

## **FABRICS**

Cotton, Uncoated Polyester, Fabric Blends, Spandex\*, Lycra\*, Wool, Linen \*Spandex and Lycra can ONLY use Super Colors - **Excluding Nylon** 

## SIZING

Available Widths (in.): 19.5" only
Available Lengths (ft.):
Brilliant Colors: 15', 30', 45', 60', 90' and 162' rolls
Super Silver & Gold: 15', 30', 45', 60', and 81' rolls

## **THICKNESS**

Supers: 2.4 mils/60 microns Brilliants: 4 mils/100 microns

Add value to your fashion designs with the brilliant accent of reflective metals. The Super styles offer a slightly softer hand and stretchability. The Brilliant styles offer a smoother, chrome-like surface that is dimensionally stable. Super Silver and Super Gold are Oeko-Tex Class II Certified.

Manufactured without the pressure-sensitive carrier for easy stacking.

**SPECIAL PRECAUTIONS:** Brilliant colors will not stretch or layer. Brilliant colors CAN be sublimated, excluding the Silver, Gold, Light Gold & Rose Gold. Brilliant Rainbow is slightly translucent and will take on the color of the garment, especially black and dark garments. **COLOR VARIATION:** During the manufacturing process, color variation can occur between rolls.

This is especially true for Neon colors.

**TECH TIPS:** Warning: Super Silver & Gold: In order to avoid any color fading after washing, you **must** press the material with silicone paper for an additional 3 seconds, **if not**, the washing resistance is considerably reduced, therefore any claims regarding color fading **WILL NOT** be acknowledged in the future.





#### CUTTING

45° Blade Recommended



#### PRESSING

Firm, even pressure



#### TIMING

10-15 seconds



#### WASHING

Super Silver & Gold - Wash inside out, gentle cycle, cold water, tumble dry low. Suitable for dry-cleaning. All others - HAND WASH ONLY!



#### LASER COMPATIBLE

This product contains no PVC and will not emit hazardous fumes.



#### MIRRORING

Cut this material in mirror image



#### TEMPERATURE

310°F-330°F



#### PEELING

Peel cold



#### SUBLIMATION

To sublimate: Heat sublimation on top of already pressed vinyl at 390°F for 30 seconds.

\*Paper heat settings may differ

\*This product can be sublimated [see special precautions for exact colors

## Deco**FILM**®Brilliants



**Brilliant Rainbow** BR-5202\*



**Brilliant Aqua** BA-5203\*



**Brilliant Red** BR-5204\*



**Brilliant Silver** BS-5205\*



**Brilliant Fuchsia** BF-5206\*



**Brilliant Orange BO-5208\*** 



**Brilliant Royal Blue** BB-5209\*



**Brilliant Rainbow** Opaque BRO-5210\*



**Brilliant Amethyst** BA-5211\*



**Brilliant Pink BP-5212\*** 



**Brilliant Green BG-5213\*** 



**Brilliant Clear** BC-5220\*



**Brilliant Gold BG-5255\*** 



**Brilliant Light Gold BG-5260\*** 



**Brilliant Rose Gold BG-5265\*** 

\*Starred colors cannot be layered beneath anything and do not stretch.















# Deco**FILM**® Supers





Warning: Super Silver & Gold: In order to avoid any color fading after washing, you must press the material with silicone paper for an additional 3 seconds, if not, the washing resistance is considerably reduced, therefore any claims regarding color fading WILL NOT be acknowledged in the future.

#### **Acceptable Fabrics**

Cotton, Uncoated Polyester, Fabric Blends, Spandex\*, Lycra\*, Wool, and Linen \*ONLY "Super" Silver and Gold are compatible with

Available Widths (in.): 19.5" only

Available Lengths (ft.): 5', 30', 45', 60', and 81' rolls

#### **Thickness**

2.4 mils/60 microns

Manufactured without the pressure-sensitive carrier for easy stacking.



Super Silver SS-5200



Super Gold SG-5250



#### CUTTING

45° Blade Recommended



#### PRESSING

Firm, even pressure



#### TIMING

10-15 seconds



#### WASHING

Super Silver & Gold - Wash inside out, gentle cycle, cold water, tumble dry low. Suitable for dry-cleaning.



#### MIRRORING

Cut this material in mirror image.



#### TEMPERATURE

310°F-315°F



#### PEELING

Peel cold

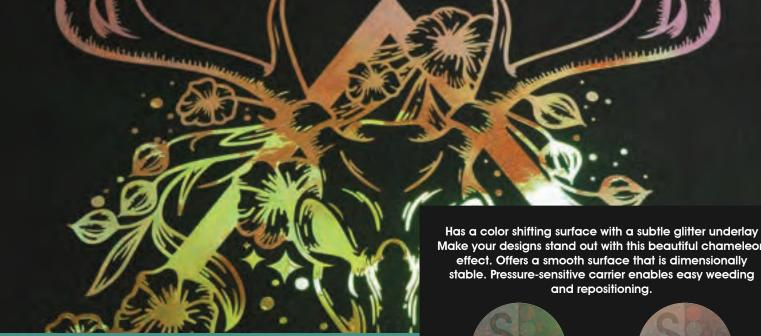


#### LASER COMPATIBLE

This product contains no PVC and will not emit hazardous fumes.







## DecoFILM®Glitter Chameleon

#### **★**These products cannot be layered and do not stretch

**Acceptable Fabrics** 

Cotton, Uncoated Polyester, Fabric Blends, Wool, and Linen -

**Excluding Nylon** 

Glitter Chameleon: Available Widths (in.): \*12" and 19.5" Available Lengths (ft.): (\*12") 30', 60', 90', & 162' (20") 15', 30', 45',

60', 90' & 162' rolls Sheets: | 2" x | 5" | Packs of | 0 and 20 Thickness: Brilliant Chameleon: 4 mils/100 microns

Glitter Chameleon: 1 0.5 mils/260 microns

**Special Precautions:** 

Make your designs stand out with this beautiful chameleon effect. Offers a smooth surface that is dimensionally stable. Pressure-sensitive carrier enables easy weeding



Red **DFGCH-RED\*** 



Yellow DFGCH-YEL\*



Blue **DFGCH-BLUE\*** 



Green **DFGCH-GRN\*** 



#### CUTTING

60° Blade Recommended



#### PRESSING

Lint roll your garment prior to pressing. Medium, even pressure



#### 

10-15 Seconds



#### WASHING

Wash inside out, gentle cycle, cool/warm water, line or air dry.



#### LASER COMPATIBLE

This product contains no PVC and will not emit hazardous fumes.



#### MIRRORING

Cut this material in mirror image



#### TEMPERATURE

300°F-320°F



#### PEELING

Peel warm



#### SUBLIMATION

To sublimate: Heat sublimation on top of already pressed vinyl at 390°F for 30 seconds



## DecoFILM®Brilliant Chameleon



## **FABRICS**

Cotton, Uncoated Polyester, Fabric Blends, Wool, and Linen - Excluding Nylon

## SIZING

Available Widths (in.): 19.5" only Available Lengths (ft.): 15', 30', 45', 60', & 90' rolls

## **THICKNESS**

4 mils/100 microns

Add value to your fashion designs with the brilliant accent of reflective metals. Gives off a beautiful iridescent shimer with alternate looks on different garment colors. Offers a smooth, chrome-like surface that is dimensionally stable. Pressure-sensitive carrier enables easy weeding and repositioning.

SPECIAL PRECAUTIONS: The Brilliant Chameleon will not stretch or layer. These can be sublimated.

COLOR VARIATION: During the manufacturing process, color variation can occur between rolls. This is especially true for Neon colors.

TECH TIPS: The Brilliant Chameleon is not opaque and the effect will change depending on your garment color. (see website for more pictures)





#### TIMING

10-15 seconds



#### WASHING

Wash inside out, gentle cycle, cool/warm water, line or air dry.



#### LASER COMPATIBLE

This product contains no PVC and will not emit hazardous fumes.





#### PEELING

Peel warm



#### SUBLIMATION

To sublimate: Heat sublimation on top of already pressed vinyl at 390°F for 30 seconds

## DecoFILM®Brilliant Chameleon

#### These are shown with a comparison for Light and Dark Garments



Blue BCHAM-03\*



Pink **BCHAM-04\*** 



**Violet** BCHAM-05\*



Orange BCHAM-06\*



Green BCHAM-07\*



Red BCHAM-08\*



**Neon Rainbow Green** BCHAM-NR-20\*



**Neon Rainbow Yellow** BCHAM-NR-22\*



**Neon Rainbow Orange** BCHAM-NR-24\*



Neon Rainbow Light Pink Neon Rainbow Blue BCHAM-NR-26\*



BCHAM-NR-28\*



**Neon Rainbow Purple** BCHAM-NR-30\*



**Neon Rainbow White** BCHAM-NR-32\*

\*These products cannot be layered and do not stretch.













## DecoFILM® Soft Metallics



## **FABRICS**

Cotton, Uncoated Polyester, Fabric Blends, Wool, Linen - Excluding Nylon

## SIZING

Available Widths (in.): 19.5" only Available Lengths (ft.): 15', 30', 45', 60', 90' and 162' rolls


## **THICKNESS**

Unpressed: 8 mils/200 microns Pressed: 4 mils/100 microns

Offers a textured, chrome-like surface. Durable and easy to cut and weed. Add a fun unexpected metallic finish to your designs. Pressure-sensitive carrier allows easy repositioning,

#### SPECIAL PRECAUTIONS: AFTER WASHING, ALWAYS IRON INSIDE OUT - DO NOT IRON DIRECTLY ON THE FILM.

WE DO NOT RECOMMEND LAYERING THIS MATERIAL. Please note: 1) Re-pressing keeps material looking consistent throughout wash cycles, But it will give it more of a brushed metal appearance. 2) Splices in rolls may cause material to conform around edges of splice tape, but this will not affect plotter cutting or the finished look. 3) The white is translucent. 4) The following colors are translucent in some areas and garment color will show through: Green/Black Camo, Earthtone Camo, Grey Camo, and Blue/Black Camo. 5) The following colors are slightly translucent, but do not appear to show garment color when pressed: Rainbow Oil, Leopard Silver, and Leopard Gold. 6) The Holoshine colors have a horizontal line going down the middle of the roll and a vertical line approximately every 29.5". This was part of the manufacturing process and is not a defect.







#### PRESSING

Extra firm, even pressure



#### TIMING

7-8 seconds



#### WASHING

Wash inside out, cold water, gentle cycle, tumble dry, low heat.



#### TEMPERATURE

302°F-320°F



#### PEELING

Peel cold, cover with Teflon™ sheet and re-press for 3-5 seconds.



#### LASER COMPATIBLE

This product contains no PVC and will not emit hazardous fumes.

COLOR VARIATION: During the manufacturing production This is especially true for Neon

## DecoFILM® Soft Metallics



Silver DFSM-01



Gold DFSM-02



White DFSM-03



Green DFSM-04



Blue DFSM-05



**Black** DFSM-06



**Matte Black** DFSM-07



**Brown** DFSM-08



Red DFSM-09



**Matte Red** DFSM-10



Aqua DFSM-13



Cherry DFSM-14



**Matte Silver** DFSM-15



Charcoal DFSM-16



**Light Brown** DFSM-17



**Rose Gold** DFSM-20



Pink DFSM-22



**Purple** DFSM-23



Copper DFSM-24



**Burnt Orange** DFSM-25



**Light Gold** DFSM-32



Plaid DFSMP-101



Cheetah DFSMP-102



**Snake DFSMP-103** 



**Fuzzy** DFSMP-104



**Leopard Silver DFSMP-116** 



**Leopard Gold** DFSMP-117













## DecoFILM® Soft Metallics



Rainbow Multi DFSMP-114



**Rainbow Round DFSMP-115** 



Rainbow Galaxy Stripes DFSMP-129



Green/Black Camo DFSMP-109



Rainbow Camo DFSMP-110



Earthtone Camo DFSMP-111



**Grey Camo** DFSMP-112



Blue/Black Camo DFSMP-113



Silver Roses DFSMP-118



Gold Roses DFSMP-119



Pink Splash DFSMP-120



Blue Splash DFSMP-130



Bubble Gold DFSMP-121



Galaxy Silver DFSMP-122



Glass Silver DFSMP-123



Silver Holoshine DFSMP-124\*



Gold Holoshine DFSMP-125 ★



Red Holoshine DFSMP-132\*



Rainbow Oil DFSMP-126



Bubble Oil DFSMP-127



Marble Oil DFSMP-128



Flowers DFSMP-131

**★ Please note: the Holoshine colors have a horizontal line going down the middle of the roll and a vertical line approximately every 29.5". This was part of the manufacturing process and is not a defect.** 















## DecoFILM®Paint FX



COMPLIANT

## **FABRICS**

Cotton, Uncoated Polyester, Fabric Blends, Spandex, Lycra, Wool, Linen -**Excluding Nylon** 

## SIZING

Available Wiaths (in.): 15" and 20" Available Lengths (ft.): 15', 30', 45', 60', and 90' rolls

## **THICKNESS**

4 mils/100 microns

Pearlescent transfer films that resemble the shimmer of new car paint. Easy to cut and weed. Can be used on sport and leisure wear. Pressure-sensitive carrier enables easy weeding and repositioning.

**COLOR VARIATION:** During the manufacturing process, color variation may occur between rolls. This is especially true for Neon colors.





#### CUTTING

45° Blade Recommended



#### PRESSING

Firm, even pressure



#### TIMING

17-20 seconds



#### WASHING

Wash inside out, cold water, gentle cycle. Dry low heat. Suitable for dry-cleaning.



#### MIRRORING

Cut this material in mirror image.



#### TEMPERATURE

310°F - 330°F



#### PEELING

Peel warm, cover with Teflon™ sheet and re-press for 2 seconds.



#### LASER COMPATIBLE

This product contains no PVC and will not emit hazardous fumes.

# DecoFILM®Paint FX



Pearl White DFPX-5483



Champagne DFPX-5484



Pink DFPX-5485



Purple DFPX-5486



Watermelon DFPX-5487



Lime Yellow DFPX-5488



Cobalt Blue DFPX-5489













# Decosparkle®



COMPLIANT

## **FABRICS**

Cotton, Uncoated Polyester, Fabric Blends, Linen - **Excluding Nylon** 

## SIZING

Available Wiaths (in.): 19.5" only Available Lengths (ft.): 15', 30', 45', 60', 90', and 162' rolls

## **THICKNESS**

3-4 mils/75-100 microns

Holographic film that creates shimmering rainbow color effects. Dimensionally stable, durable, and weeds easily.

Great for creating a 3-D rhinestone look.

SPECIAL PRECAUTIONS: This product will NOT stretch or layer.

**COLOR VARIATION:** During the manufacturing process, color variation can occur between rolls. This is especially true for Neon colors.

TECH TIPS: You can mimic rhinestones using DecoSPARKLE® for a look that lasts longer than rhinestones!





#### CUTTING

45° Blade recommended with high pressure



#### PRESSING

Medium to firm, even pressure



#### TIMING

10-12 Seconds



#### WASHING

Wash inside out, cold water, gentle cycle. Dry low heat. Suitable for dry-cleaning.



#### MIRRORING

Cut this material in mirror image



#### TEMPERATURE

330°F



#### PEELING

Peel cold



#### LASER COMPATIBLE

This product contains no PVC and will not emit hazardous fumes.

# Decosparkle®/



Rainbow DS-5610\*



Round Multi DS-5621\*



Round Multi Silver DS-5625\*



Royal Blue DS-5601\*



Violet DS-5605\*



Fuchsia DS-5606\*



Dark Pink DS-5607\*



Orange DS-5609\*



Aqua DS-5611\*



Sky Blue DS-5612\*



Navy Blue DS-5613\*



Brown DS-5615\*



Crystal Fuchsia DS-5616\*



Crystal Silver DS-5617\*



Crystal Gold DS-5618\*



Spectrum DS-5619\*



Red DS-5620\*



Black DS-5630\*



Purple DS-5640\*



Silver DS-5650\*




Gold DS-5660\*



Pink DS-5670\*



Green DS-5680\*



Blue DS-5690\*

\*These products cannot be layered and do not stretch.















# Textile Foils™



COMPLIANT



#### **Acceptable Fabrics**

Cotton, Uncoated Polyester, Fabric Blends, Spandex, Lycra, Wool, Linen, and Nylon (See separate pressing Instructions for Nylon) Sizing Available

Available Widths (in.): 12.5" only Available Lengths (ft.): 25' rolls only

#### **Thickness**

1 mil/23 microns



Clear SMCCH-100



LINING

Hotmelt no longer has liner



PEELING

Peel hot.



#### CUTTING

**SMCCH-100 -** 45° Blade with very low pressure.



#### PRESSING

**SMCCH-100** - Medium, even pressure for 5 sec **Textile Foil** - Place foil over the Hotmelt, cover with Teflon $^{\text{TM}}$  Sheet & press for 10 seconds.



#### TIMING

SMCCH-100 - 5 seconds Textile Foil - 10 seconds



#### WASHING

Wash inside out, gentle cycle, cold water, line dry. Not suitable for dry-cleaning.



#### MIRRORING

**SMCCH -100** - Cut this material in mirror image with the smooth side down



#### TEMPERATURE

300°F



#### PEELING

After peeling **SMCCH -100** HOT After pressing foil, peel cold



#### NOT LASER COMPATIBLE

This product contains PVC and will emit hazardous fumes.

# Textile Foils



























## SCREAM TEAM









Luminescent (glow-in-the-dark) film.

Great for club wear and promotional garments.

Layer over our ThermoFlex® lines for a unique appearance. The LF-4790 is manufactured without the pressure-sensitive carrier for easy stacking. The remaining have a pressure-sensitive carrier for easy weeding and repositioning. Pressure-sensitive carrier enables easy weeding and repositioning.

#### Acceptable Fabrics

Cotton, Uncoated Polyester, Polyester/Cotton, and Polyester/Acrylic -

**Excluding Nylon** 

Available Widths (in.): \*19.5" Only

Available Lengths (ft.): 15', 30', 45', 60', 90', and 162' rolls

Thickness: 3-4 mils/75-100 microns



Neon Pink GID-NEPNK



Luminous Flex LF-4790



Luminous Flex (Blue Carrier) LF-4791



Neon Blue GID-NEBLU



Neon Orange GID-NEORG



Neon Yellow GID-NEYEL



**Neon Green**GID-NEGRN



White GID-WHITE



#### - CUTTING

LF-4790: 60° Blade All others: 45° Blade

#### PRESSING



Medium to firm, even pressure



#### TIMING

LF-4790: 15 seconds LF-4791: 12 seconds Neons/White: 8 seconds



#### WASHING

Wait 24 hours before first wash

Wash inside-out, warm water, gentle cycle. Tumble dry, low heat. Not suitable for dry-cleaning. No Bleach. Do not iron with steam or directly onto material.



#### MIRRORING

Cut this material in mirror image.



#### TEMPERATURE

LF-4790: 320°F All others: 300°F



#### PEELING

Peel warm



#### LASER COMPATIBLE

This product contains no PVC and will not emit hazardous fumes.

**SPECIAL PRECAUTIONS:** Not recommended as a bottom layer. LF-4790 will NOT stretch. LF-4791 has a slight stretch.







## REFLECTION PROTECTION

#### Acceptable Fabrics

RF-9501: Nylon and other heat-sensitive fabrics RF-9505 Cotton and cotton-blend fabrics - **Excluding Nylon** 

Available Widths (in.): \*19" only

Available Lengths (ft.): 15', 30', 45', 60', 75', 90', & 162' rolls

#### **Thickness**

RF-9501: 6.2 mils/155 microns RF-9505: 5.6 mils/140 microns

#### **Special Precautions**

Will **NOT** stretch or layer. **DO NOT** cut and let sit for more than 3 hours or It will separate from the carrier.

Certified safety reflective colors. Produces a maximum reflectivity of 675 candelas/lux/square meter. Consists of very small glass beads that are embedded in a layer of polyester film. Manufactured without the pressure-sensitive carrier for easy stacking.



Safety Silver for Nylon RF-9501



Safety Silver for Cotton RF-9505



#### - CUTTING

60° Blade with slow cutting speed



#### PRESSING

Firm even pressure



#### TIMING

Pre-press garment for 5 seconds, then press design for 3-5 seconds



#### WASHING

**RF-9501**-Wash inside out. Warm water, gentle cycle. Tumble dry, low heat. Suitable for dry-cleaning.

**RF-9505-**Can be washed in hot water and dry-cleaned.



#### MIRRORING

Cut this material in mirror image.



#### TEMPERATURE

300°F



#### PEELING

**RF-9501-**Carefully peel warm, cover with a Teflon™ sheet and re-press for 10-15 seconds at 320°F. Let cool, then remove Teflon™ sheet.

**RF-9505-** Carefully peel cold, cover with Teflon™ sheet and re-press for 5-10 seconds. Let cool then remove Teflon™ sheet.



#### LASER COMPATIBLE

This product contains no PVC and will not emit hazardous fumes.



## REFLECTION DECORATION



COMPLIANT

## **FABRICS**

Cotton, Uncoated Polyester, Fabric Blends, Lycra, Wool, Linen - **Excluding Nylon** 

## SIZING

Available Widths (in.): 19" only (Chameleon Reflective Black 17.5" only) Available Lengths (ft.): 15', 30', 45', 60', 75', 90', and 162' rolls

## **THICKNESS**

Chameleon Black: 7.2 mils/180 microns RD (300 series): 7.5 mils/190 microns

Use for nighttime visibility and brilliance in the spotflight. Consists of very small glass beads that are embedded in a layer of polyester film.

RD 300 series: has sticky carrier and very easy to weed.

SPECIAL PRECAUTIONS: Will NOT stretch or layer. Please note: The darker the color, the lower the reflectivity.

COLOR VARIATION: During the manufacturing process, color variation can occur between rolls. This is especially true for Neon colors.

TECH TIPS: 300 Series and Chameleon Reflective Black: NO PROTECTIVE LINER TO REMOVE.





#### CUTTING

60° Blade Recommended (slow cutting speed)



#### PRESSING

Firm, even pressure



#### TIMING

Pre-press garment for 5 seconds, then press design for 3-5 seconds.



#### WASHING

**300 Series & Chameleon Reflective Black -** Wash inside-out. Warm water, normal cycle. No bleach. Not suitable for dry-cleaning or steam cleaning. Do not iron directly onto the reflective vinyl.



#### MIRRORING

Cut this material in mirror image.



#### TEMPERATURE

**300** Series & Chameleon Reflective Black - 300°F



#### PEELING

**300 Series & Chameleon Reflective Black -** HOT! (Wait 2-3 seconds then peel)



#### LASER COMPATIBLE

This product contains no PVC and will not emit hazardous fumes.

## REFLECTION DECORATION



**RD-300** 



**RD-301** 





Royal Blue Chameleon RD-302 Reflective Black RMSK-12005H



Dark Yellow RD-303



Green RD-304



Black RD-305




White RD-306



Gold RD-307



Grey RD-309



Neon Yellow RD-310



Neon Red RD-311



Neon Green RD-312



Neon Orange RD-313



Neon Pink RD-314




Dark Grey RD-324



Orange RD-325



Violet RD-326



Lemon Yellow RD-327



Light Blue RD-328





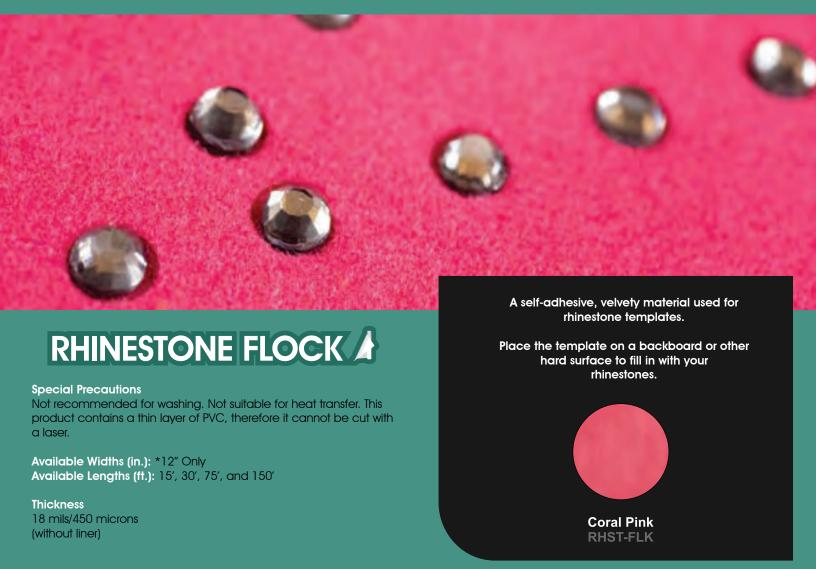














#### CUTTING

60° Blade Recommended -Cut like other flock material, but be careful not to cut through the backing paper.



#### TRANSFER MASK

Use KTM-500 transfer mask, peel up the rhinestone decal. Heat press it to the garment using your rhinestone specifications.



#### MIRRORING

Cut this material in "right-reading".



#### TEMPERATURE

Place the template on a backboard or other hard surface to fill in with your rhinestones.



#### PEELING

Peel the corner of the flock, leaving the dots behind on the paper backing.



#### NOT LASER COMPATIBLE

This product contains PVC and will emit hazardous fumes.



# Let's Link Up!

## Giveaways • Tutorials • Videos • Free Cut Files & More!

Join our Facebook group: HTV Tips, Tricks, and Inspiration Facebook.com/groups/SpecialtyMaterials

Learn with us at Crafting Corner on Facebook & Instagram

Tech Help: tech@specialtymaterials.com

Sample Requests: <a href="mailto:samples@specialtymaterials.com">samples@specialtymaterials.com</a>














### Stay in the loop by joining us on Social Media!





## Digital Decoration Accessories®



#### MINI-TEES

Air Force Blue	T-560	Kelly Green	T-633
Aqua Blue	T-534	Mustard	T-650
Aqua Green	T-601	Orange	T-333
Azalea	T-71C	Purple	T-584
Black	T-236	Red	T-301
Carolina Blue	T-109C	Royal Blue	T-522
Coral	T-310	Texas Orange	T-166
Crimson	T-201	White Cotton	T-100
Grey	T-150	White Polyester	T-100P
		Yellow	T-450

Use these Teflon™coated <b>Heat Press</b>	5"x18"	HPP-5018
<b>Pillows</b> to equalize the pressure around	6"x8"	HPP-0608
seams, zippers, and buttons.	10"x10"	HPP-1010
	12"x14"	HPP-1214
Make sure your heat transfer gets consis-	16"x20"	HPP-1620

15"x15"

HPP-1515

For your convenience, we also offer a package deal (HPP-5PCK) where you can purchase one of each size (excludes 15"x15").

tent pressure for long-lasting adhesion.



**ThermoTape**® - A silicone-based tape used to position multi-piece designs, such as names, numbers and more, before heat pressing. After pressing, the tape is removable without leaving any sticky residue.

Roll Size: .35"x215'

**Weeding Tool** - Soft rubber grip for comfortable weeding. Sharp, curved tip allows for easy and precise weeding and picking of even the most intricate designs.

Available: 10 or 20 pack

TRS-Teflon™Release Sheet

Available: 3 mil or 5 mil Size available: 18"x 24" Sold as: single sheets SRS-Siliconized
Release Sheet
Size: 18"x18"
Sold as: single sheets

Transfer Tissue Size: 11"x17" Sold as: packs of 10 or 250 sheets

Sold as: Rolls Available Width: 24"

Available Lengths: 15', 30', 60', & 150' rolls





# Helpful Tech Tips

#### ADHESION ISSUES/MOISTURE-WICKING FABRICS

Garments should be pre-pressed at temp recommended for the material you are using for about 5 seconds; an alcohol pretreatment will also help with any adhesion issues. Just spray the garment with isopropyl alcohol or use a cloth dampened with alcohol and gently rub the area the design will be pressed, pre-press to remove any moisture and then press the design with usual instructions. Using this pretreatment method will help ensure there will be no interference with adhesion.

#### THERMOFLEX FASHION PATTERNS

Following the peel instructions is most important. Deviating from the instructions can cause the design to rip when peeling or it can begin to lift off when peeling; this is caused by peeling either too hot or too cold. The material should be warm peeled; this means after you press it wait several seconds until the material is comfortable to touch but has not completely cooled off.

#### MATERIAL COLOR IS BEING TRANSFERRED OUTSIDE DESIGN

This can occur with the Deco**SPARKLE®** line and typically has to do with the operator's cutter not making good cuts; increasing the pressure of the blade should solve the problem. It should also be noted that most often the adhesive does not transfer with the colored portion of the material. Even though it may look like the material will transfer, it won't.

#### PRE-CUT DESIGNS

Often people will pre-cut their designs. For most of our materials we DO NOT recommend doing this as it may cause the design to peel off the carrier and become unusable. This is especially true for materials that have a static liner. The better option is to wait until as close to pressing as possible and cut the design and use the recommended transfer mask to hold the design onto the carrier until you are ready to press. The same can be said for materials that delaminate like the GlitterFlex®ULTRA although it does not require a transfer mask. The best practice is to wait to cut the design until you are ready to press it. By doing so, you will achieve better results.

Tech Help: tech@specialtymaterials.com | Sample Request: samples@specialtymaterials.com

# How to Plotter-Cut Vinyl

### LOAD MATERIAL

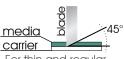


Most of our products are loaded from over the top

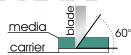
The exception is EconomyFlex®.



### **CHOOSE BLADE**



For thin and regular HTV, use a 45° blade.



For thicker materials a 60° blade may be needed.



Load the blade so that the length of the blade shown is not longer than the media is thick.

### **FORCE/PRESSURE**

This setting determines how hard the blade comes down onto the material.

Outer

square won't weed Increase Force

Blade digging too far into carrier

Decrease Force

Weeds easily with a lightly = scored carrier

Perfect!

### **BLADE OFFSET**

This setting determines how neatly the blade finishes edges and circles.



Offset is too high Need to decrease



Offset is too low Need to increase



Offset is perfect Do not change

### **CUT SPEED**

This setting determines how fast the design is cut out and is usually measured in centimeters per second.

Small intricate designs

Decrease cut speed

Large simple designs

Increase = cut speed

- Please check your plotter manual for test cut instruction.
- Most plotters cut a circle with a square inside or a triangle
   with a square around it.
  - The object is to have the outside shape weed easily while the inner shape stays on the carrier.

**SAVE ENERGY** 

Trying to weed a
 poorly cut design takes
 more time than it would to
 perform a test cut.



**SAVE TIME** 

- Plotting incorrectly wastes material.
- Cutting too deep causes the blade and cut strip to wear out sooner.



**SAVE MONEY** 



# Maintaining Your Plotter

**Tech Tip:** For all hardware-related issues with your plotter, please contact the manufacturer's tech support.



#### Maintaining your blade:

- Always make test cuts before plotting since digging too far into the cut strip below will dull it faster.
- Cutting glitter or flock can result in small bits of material sticking to the blade and up inside the blade holder. This may cause inconsistent cuts. Cleaning the blade and holder with compressed air can extend their lifespan.
- •Some materials can cause more wear and tear on your blade, like reflective and glitter. Keep in mind you will have to change the blade more often when working with these materials.
- Keeping extra blades on hand is a worthwhile, time-saving investment.

#### Signs of a dull blade:

- •The test cut edges look the same no matter how you adjust the offset.
- Stretchable materials will snag and have perforated cut lines.
- Cuts will be inconsistent in general and may have uncut segments.

#### The Blade Holder:

- •The blade holder is what allows the blade to spin freely in all directions as it cuts.
- If the blade is sharp and the cut strip is not damaged, but there are still problems with cutting, the blade holder could be to blame.
- To remedy the above issue take the blade out and clean the inside with rubbing alcohol and blast with compressed air. If this does not work, replace the blade holder.

#### **Pinch Rollers:**

- •The pinch rollers hold down the media and also rolls it back and forth while cutting.
- Unclamp the rollers when you are done plotting. This will release the tension on the rollers.
- Rollers can accumulate grit from the material, but can be easily cleaned with rubbing alcohol.
- If the rollers are not seating down right, they may need to be looked at by a technician.

#### The Cut Strip:

This is the second most replaced part of your machine!

• This is the strip that lies directly underneath the sharp end of the blade and runs the entire width of the cut space.

#### When to replace:

- Cutting too far into the strip over time can cause gouges.
- •This can cause shallow and inconsistent cuts along the same point on the strip.

#### For longer wear:

Only use enough blade force to cut the material and score the carrier.

If you take care of your plotter, your plotter will take care of you for many years to come.



